PHILIPS ADVANCE

LED Driver

Xitanium

100W 120-277V 4.1A XI100C410V024FNS1



Class P Conforms to UL STD 8750 Certified to CAN/CSA STD C22.2 No. 250.13



LED class 2 output For Dry and Damp Location

The Philips Advance Xitanium portfolio provides high-performance and reliable driver solutions for lighting applications. The Xitanium LED drivers with both constant voltage (CV) and constant current (CC) mode are compatible with respective loads and allow the user to utilize the same driver for CV and CC applications. The drivers provide general illumination for outdoor applications, including LED signs and canopy lights. They can also be used in indoor CV applications such as strip and bar lights or under-cabinet lighting, ambient lighting and low-bay and high-bay industrial lighting.

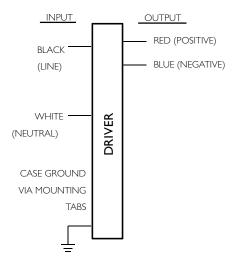
Specifications

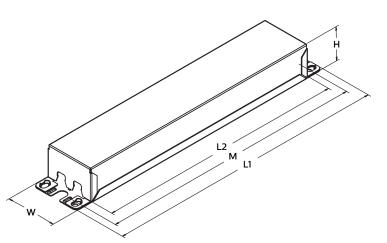
Input Voltage (Vac)	Output Power (W)	Output Voltage (V)	Output Current (A)	Efficiency@ Max. Load and 75°C Case	Max. Case Temp. (°C)	Input Current (A)	Max. Input Power (W)	THD @ Max. Load (%)	Power Factor @ Max. Load	Surge Protection (Combi- Wave, KV)	Envir. Protection Rating
120	100	12-24 CC Mode	4.1	86	85°C	0.95	- 115	<10%	>0.95	4	UL damp & dry
277				88.5		0.4					and Type HL

Enclosure

	In. (mm)
Case Length (L2)	8.34 (211.7)
Case Width (W)	1.70 (43.1)
Case Height (H)	1.12 (28.5)
Mounting Length (M)	8.89 (225.8)
Overall Length (L1)	9.45 (240)







Features

- 50,000+ hour lifetime¹
- Excellent thermal performance
- Can be used in constant current (CC) or constant voltage (CV) mode²

Benefits

- Enables long life luminaire designs
- Allows luminaire designs for a wide range of ambient environments

Application

- Area
- Roadway
- Ambient, bar and strip lights
- Exterior and canopy lighting

Electrical Specifications

All the specifications are typical and at 25°C Tcase unless specified otherwise.

Product Data

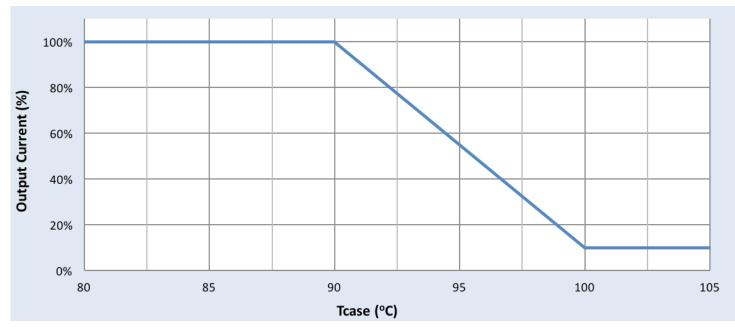
Order Information					
Full Product Code	XI100C410V024FNS1M (Mid-Pack, 10pcs/Box)				
Line Frequency	50/60Hz				
Min. Mains Voltage Operational	108 Vac				
Max. Mains Voltage Operational	305 Vac				
Output Information					
Maximum Open Circuit Voltage	24Vdc				
Output Current Ripple (in CC mode)	15% max. @ max. lout				
(ripple = peak to average / average)	Low frequency (≤120 Hz) content <5%				
Output Current Tolerance	<5%				
(at maximum output current)					
CV Mode Load Type ²	Designed for passive as well as active CV mode loads.				
CV Mode Load Range	0.1 - 4.1Adc				
Protections	Short Circuit, Open Circuit Protection for LED + and LED – and Temperature Foldback				
Features					
CV and CC Mode	Driver can operate in both CC and CV mode, based on the type of load connected to the driver.				
Environment & Approbation					
Operating Ambient Temp. Range	-40°C to +55°C				
Max. Case Temperature (Tcase)	85°C				
Agency Approbations	UL 8750, CSA 250.13 Class P				
Electromagnetic Compliance	FCC Title 47 Part 15 Class A				
Audible Noise	<24dB Class A				
Weight	1.4 Lbs / 0.63 kgs				

- 1. Philips Advance Xitanium LED drivers are manufactured to engineering standards correlating to a designed and average life expectancy of 50,000 hours of operation at maximum rated case temperature. Minimum 90% survivals based on MTTF modeling.
- 2. For active constant voltage (CV) loads, operation with desired CV loads must be verified for the load range specified in the end application.

Electrical Specifications

All the specifications are typical and at 25°C Tcase unless specified otherwise.

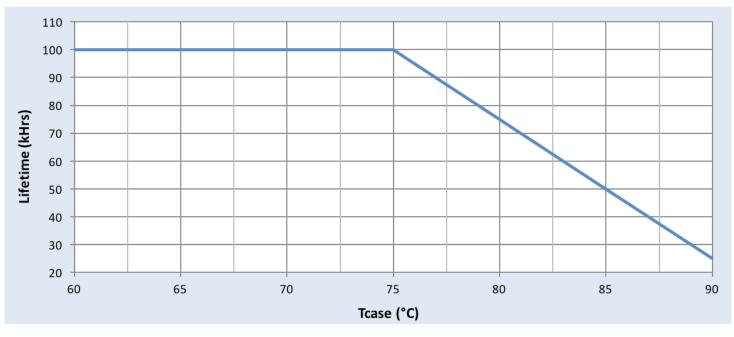




Note

There is ±5°C tolerance on the driver case temperature.

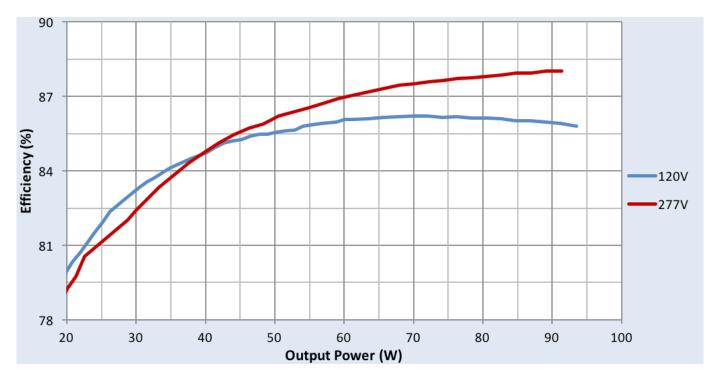




Performance Characteristics

Based on measurements on a typical sample at 75°C case. The accuracy of the measurements is within the tolerance of the measurement instruments.

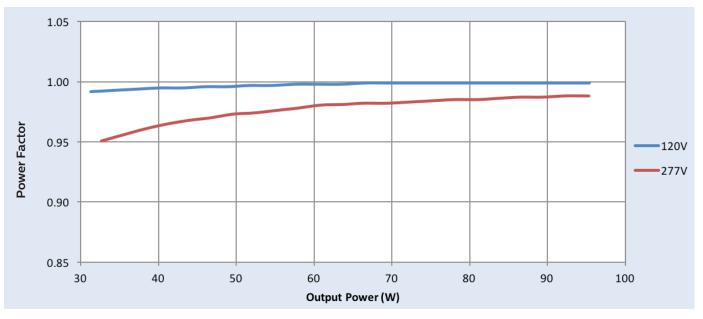
Efficiency Vs. Output Power (in Constant Voltage Mode)



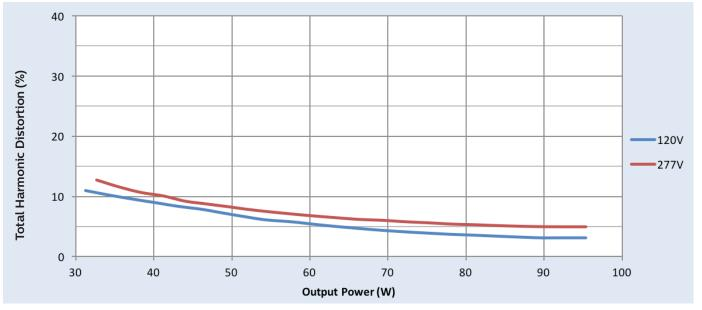
Performance Characteristics

Based on measurements on a typical sample at 75° C case. The accuracy of the measurements is within the tolerance of the measurement instruments.

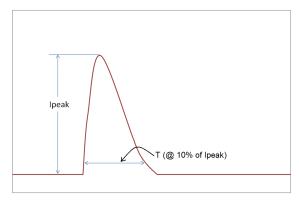
Power Factor Vs. Output Power



Total Harmonic Distortion (THD) Vs. Output Power



Inrush Current Info



Vin	Ipeak	T (@ 10% of Ipeak)		
120 Vrms	25.7A	224µS		
277 Vrms	78A	218µS		

Inrush current is measured at peak of the corresponding line voltage. Source impedance per NEMA 410.

Lightning Surge Info

ANSI Surge Type	Differential Mode (L-N)	Common Mode (L-G, N-G, L&N-G)
1.2/50 μ s Combination Wave (w/t 2 Ω)	4kV	4kV

Isolation

Isolation	Input	Output	Enclosure	
Input	NA	2xU+1kV	2xU+1kV	
Output	2xU+1kV	NA	2xU+1kV	
Enclosure	2xU+1kV	500	NA	

U = Max. input voltage

© 2017 Koninklijke Philips N.V. All rights reserved. Philips reserves the right to make changes in specifications and/or to discontinue any product at any time without notice or obligation and will not be liable for any consequences resulting from the use of this publication. philips.com/leddrivers



Philips Lighting North America Corporation 10275 W. Higgins Road, Rosemont IL 60018 Tel: 800-322-2086 Fax: 888-423-1882 Customer/Technical Service: 800-372-3331 OEM Support: 866-915-5886

Philips Lighting Canada Ltd. 281 Hillmount Rd, Markham, ON, Canada L6C 2S3 Tel. 800-668-9008